# THE EFFECT OF LABOR AND FINANCIAL FRICTIONS ON AGGREGATE FLUCTUATIONS

HAROON MUMTAZ

Queen Mary University

**FRANCESCO ZANETTI** *University of Oxford* 

This paper embeds labor market search frictions into a New Keynesian model with financial frictions. The econometric estimation establishes that labor market frictions substantially improve the empirical fit of the model. The effect of the interaction between labor and financial frictions on aggregate fluctuations depends on the nature of the shock. For monetary policy, technology, and entrepreneurial wealth shocks, labor market frictions amplify the effect of financial frictions, because robust changes in hiring lead to persistent movements in employment and return on capital that reinforce the original effect of financial frictions. For cost-push, labor supply, marginal efficiency of investment, and preference shocks, labor market frictions dampen the effect of financial frictions by reducing the real cost of repaying existing debt, which lowers the external finance premium.

Keywords: Financial Frictions, Search and Matching Frictions, New Keynesian Model

### 1. INTRODUCTION

Developments in credit markets play an important role in the amplification and propagation of shocks. Seminal work by Bernanke et al. (1999, henceforth BGG) shows that asymmetric information in credit markets generates a negative relation between the firms' financial value and the cost of raising external funds, whose interaction amplifies the magnitude and persistence of macroeconomic fluctuations. Subsequent studies show that allowing for financial frictions in macroeconomic models enables an accurate account of aggregate fluctuations. A parallel realm of the literature, initiated by Merz (1995) and Andolfatto (1996), shows that labor market frictions are important in describing the amplification and persistence of macroeconomic shocks.

We would like to thank an Associate Editor and two anonymous referees for extremely useful comments and suggestions and Masashige Hamano, Bob Hills, Eiji Okano, Lydia Silver, Carlos Thomas, and seminar participants at the Bank of England, the Annual Congress of the European Economic Association in Malaga, and the Royal Economic Society Annual Conference in Cambridge for very helpful suggestions. Address correspondence to: Francesco Zanetti, Department of Economics, University of Oxford, Manor Road, Oxford OX1 3UQ, UK; e-mail: francesco.zanetti@economics.ox.ac.uk.

The aim of this paper is to investigate the effect of the links between labor and financial frictions on aggregate fluctuations by using a prototype dynamic, stochastic, general equilibrium (DSGE) model characterized by nominal price rigidities. In particular, we focus on the following question: how do labor market frictions interact with financial frictions to alter the response of macroeconomic aggregates to shocks?

Existing models with financial frictions, with a few noticeable exceptions detailed later, assume that adjustments in the labor market are costless. In this paper we instead assume that labor market search and matching frictions prevent the competitive allocation of resources and it is costly to hire workers. In this way, the labor market frictions interact with financial frictions to determine aggregate fluctuations. Our modeling strategy is to set up a New Keynesian model with financial frictions, as in BGG, enriched with labor market frictions, as in Blanchard and Galí (2010). To establish the importance of labor market frictions and investigate their interaction with financial frictions, we estimate two versions of the model using macroeconomic time-series data for the United States from the 1970s onward. We first consider a version characterized by financial frictions and a frictionless labor market, as in BGG, and second, a version that also allows for labor market frictions. In this way, we are able to evaluate the importance of labor market frictions over and above the BGG model with financial frictions. Furthermore, by estimating the model using Bayesian methods, we provide an empirically grounded assessment of the effects of both frictions on aggregate fluctuations.

The econometric estimate establishes that the data strongly prefer the model that includes labor market frictions over and above the model with financial frictions only. The analysis shows that labor market frictions interact with financial frictions to generate two effects on macroeconomic aggregates. On one hand, by affecting the firm's real cost of repaying existing debt, they change the reaction of the external finance premium to shocks, thereby altering the effect of financial frictions on macroeconomic fluctuations. For instance, in the aftermath of a contractionary monetary policy shock (i.e., an increase in the nominal interest rate), inflation falls less because of labor market frictions, which decreases the real cost of servicing existing debt because of a debt-deflation effect and consequently attenuates the fall in the firm's net worth. A higher net worth generates a lower leverage ratio, which attenuates the increase in the external finance premium, thereby increasing the demand for capital and dampening the original contractionary effect of financial frictions. On the other hand, in the presence of labor market frictions, the firm posts vacancies to recruit new workers, and employment adjusts slowly because a fraction of jobs are destroyed in every period. To counteract the slow accumulation of labor, the firm adjusts hiring aggressively, thereby generating persistent movements in employment and the return on capital, which in turn trigger fluctuations in the stock of capital and output. For instance, a contractionary monetary policy shock reduces the return on capital, inducing the firm to robustly decrease hiring. A strong fall in hiring reduces employment, the productivity of capital, and the demand for capital; the effect is to suppress investment, output, and consumption.

Hence, in principle, labor market frictions may either dampen or magnify the effect of financial frictions on aggregate fluctuations. The econometric estimate of the model establishes that for monetary policy, technology, and entrepreneurial wealth shocks, labor market frictions amplify the effect of financial frictions, because robust changes in hiring lead to persistent movements in employment, the return on capital, and consequently investment and macroeconomic aggregates that reinforce the original effect of financial frictions. In contrast, for cost-push, labor supply, marginal efficiency of investment, and preference shocks, labor market frictions lower the external finance premium because of reduction in the real cost of repaying existing debt, thereby dampening the effect of financial frictions.

The econometric estimate identifies the model's structural parameters and characterizes the unobservable shocks that hit the U.S. economy over the sample period. We establish that labor market frictions leave the estimates of the model's parameters in line with related studies that abstract from both labor and financial frictions, as in Smets and Wouters (2007). This finding also echoes the findings of Christensen and Dib (2008), De Graeve (2008), and Iacoviello and Neri (2010), who show that inclusion of more detailed functioning of asset markets in models with financial frictions leaves the estimates of the structural parameters of the model substantially unchanged. Furthermore, the estimated mild degree of nominal price rigidity implies that firms change prices every two and a half quarters on the average, which is shorter than the macro estimates of approximately one year in Sbordone (2002) and in line with estimates based on microdata, as in Klenow and Kryvtsov (2008). This finding shows that the coexistence of labor market and financial frictions lowers the degree of nominal price rigidity needed by the model to match the data.<sup>2</sup>

We find that shocks to preferences, labor supply, marginal efficiency of investment, entrepreneurial wealth, and technology are persistent, unlike cost-push shocks. Moreover, shocks to technology and preferences play a primary role in explaining macroeconomic fluctuations in the long run, and monetary policy shocks play a supporting role in the short run. Cost-push, labor supply, and marginal efficiency of investment shocks play a minimal role. These results reinforce the findings in models without financial and labor market frictions, as in Smets and Wouters (2007) and Ireland (2007), as well as models that separately consider either financial frictions, as in Christensen and Dib (2008) and De Graeve (2008), or labor market frictions, as in Gertler et al. (2008). Our findings are also in line with Christiano et al. (2011), who also develop a model with labor market and financial frictions, as detailed later. Finally, using a Kalman filter on the model's reduced form, we provide estimates for the unobservable shocks that characterize the U.S. economy. In general, we find that the magnitude of shocks has decreased from the mid-1980s until 2008. Furthermore, we find that the volatility of monetary policy shocks declined during the same period. These findings corroborate the results of empirical studies by Sims and Zha (2006), Gambetti et al. (2008), and Benati and Mumtaz (2007), which detected a period of macroeconomic stability triggered

by a lower volatility of shocks in the United States from the mid-1980s until 2008.

The remainder of the paper is structured as follows. Section 2 discusses connections to the existing literature. Section 3 presents the model. Section 4 discusses the data, the empirical methodology and results, and Section 5 concludes.

#### 2. CONNECTIONS WITH THE EXISTING LITERATURE

This paper contributes to two realms of the literature. First, it enriches the BGG financial accelerator framework with a more realistic model of the labor market. Recent studies by Christensen and Dib (2008), De Graeve (2008), and Nolan and Thoenissen (2009) show that financial frictions improve the empirical performance of a standard New Keynesian model in the context of a frictionless labor market. A growing body of research shows that labor market frictions are a key element in replicating important stylized facts in the U.S. data.<sup>3</sup> Our paper points out that labor market frictions, over and above financial frictions, are strongly supported by the data, and they work together with financial frictions to amplify or dampen the variables' reaction to shocks. Along these lines, Wasmer and Weil (2004) show that an integrated model with labor and credit market imperfections, characterized by search costs in both labor and credit markets, works toward amplifying macroeconomic volatility. Ernst et al. (2010) enrich this framework with endogenous credit frictions in the form of state-dependent bond-issuing costs, thereby allowing financial matching efficiency to depend on the firm's net worth. They find that the interaction between labor and capital markets generates multiple equilibria that may magnify the transmission mechanism of macroeconomic shocks. Christiano et al. (2011) develop a large-scale DSGE model, estimated on Swedish data, that includes financial and labor market frictions in an open economy model characterized by multisector firms. The results of their paper are related to how the corporate leverage ratios affect the cost of external finance in an open economy, whereas in our model the propagation mechanism is simpler and based on fluctuations in the firm's leverage ratio and their effect on the cost of external finance, as in BGG or Kiyotaki and Moore (1997). Finally, our analysis uses a closed economy model estimated on U.S. data.

This paper is also related to Chugh (2009), Petrosky-Nadeau (2009), and Petrosky-Nadeau and Wasmer (2013), which also combine labor market frictions with financial frictions. These studies show that credit market frictions in a search and matching model of the labor market address the lack of amplification and persistence under productivity shocks to labor market variables. Our paper differs from these studies on several dimensions. First, these studies are based on a real business cycle framework. Our model instead includes nominal price rigidities and therefore extends the analysis to nominal variables. Second, our focus is different because we investigate the propagation mechanisms of both real and nominal shocks as sources of business cycle fluctuations. We also study the reaction of a broad set of macroeconomic variables, including the firm's set worth and leverage

ratio. Third, we estimate the theoretical framework and use it to study the model's transmission mechanism and interpret economic developments in the data.

This paper also contributes to the growing literature that investigates the effect of labor market frictions on aggregate fluctuations. Christoffel et al. (2006), Gertler et al. (2008), and Thomas (2011) are recent studies that embed labor market frictions in a standard New Keynesian model and find that the enriched model matches the data more closely. We contribute to this realm of research by showing that labor market frictions interact with financial frictions to affect aggregate fluctuations, and they either magnify or dampen the effect of exogenous disturbances on macroeconomic aggregates, depending on the nature of the shock.

## 3. THE ECONOMIC ENVIRONMENT

The theoretical model combines the financial accelerator framework of BGG, as detailed in Christensen and Dib (2008) and Nolan and Thoenissen (2009), with labor market frictions, as in Blanchard and Galí (2010). The model economy is composed of households, entrepreneurs, capital producers, a continuum of retailers indexed by  $i \in [0, 1]$ , and a monetary authority.

In the financial market, asymmetric information between entrepreneurs and financial intermediaries creates financial frictions that make entrepreneurs demand capital depending on their financial strength. The labor market is similar to that in Blanchard and Galí (2010) and is based on the assumption that the processes of job search and recruitment are costly for both the firm and the worker. 4 Job creation takes place when a firm and a searching worker meet and agree to form a match at a negotiated wage, which depends on the joint surplus from working. The match continues until the parties exogenously terminate the relationship.

The goods market is composed of entrepreneurs, capital producers, and a continuum of retailers indexed by  $i \in [0, 1]$ . During each period  $t = 0, 1, 2, \ldots$ entrepreneurs manufacture intermediate goods using capital and labor, and they borrow from financial intermediaries who convert households' deposits into business financing for the purchase of capital.<sup>5</sup> Entrepreneurs acquire labor by hiring new workers from households and they purchase capital from capital producers. The adjustment of both labor and capital is costly. To adjust labor, entrepreneurs recruit workers at a constant cost per hire, and it takes time to build up labor. Capital producers face costs of adjusting the capital stock, which, as in Kiyotaki and Moore (1997), make the asset price volatility contribute to the volatility in entrepreneurial net worth. During each period t = 0, 1, 2, ..., retailers purchase intermediate goods from entrepreneurs and sell them in a monopolistic competitive market at an established price. To introduce nominal rigidities into the model, each retailer is allowed to set a new price with probability  $\varphi$ , as in Calvo (1983). The presence of nominal rigidities enables the monetary authority to influence the behavior of real variables in the short run.

The monetary authority is modeled with a modified Taylor (1993) rule as in Clarida et al. (1998): it adjusts the nominal interest rate in response to deviations of inflation and output growth from their steady-state values.

The next subsections describe in detail the agents' tastes, technologies, the policy rule, and the structure of the goods and labor markets.

# 3.1. The Representative Household

During each period t = 0, 1, 2, ..., the representative household maximizes the expected utility function

$$E_0 \sum_{t=0}^{\infty} \beta^t \left[ e_t \ln C_t - \chi_t N_t^{1+\phi} / (1+\phi) \right], \tag{1}$$

where the variable  $C_t$  is consumption,  $N_t$  is units of labor,  $\beta$  is the discount factor  $0 < \beta < 1$ , and  $e_t$  and  $\chi_t$  are the aggregate preference and labor supply shocks, which follow the autoregressive processes

$$\ln(e_t) = \rho_e \ln(e_{t-1}) + \varepsilon_{et} \tag{2}$$

and

$$\ln(\chi_t) = (1 - \rho_{\chi}) \ln(\chi) + \rho_{\chi} \ln(\chi_{t-1}) + \varepsilon_{\chi t}, \tag{3}$$

where  $(\rho_e, \rho_\chi) < 1$ . The zero-mean, serially uncorrelated innovations  $\varepsilon_{et}$  and  $\varepsilon_{\chi t}$  are normally distributed, with standard deviations  $\sigma_e$  and  $\sigma_\chi$ . The representative household enters period t with deposits  $D_{t-1}$ , which pay interest, providing  $R_{t-1}D_{t-1}$  additional units of currency, where  $R_t$  represents the gross nominal interest rate between t and t+1. At the beginning of the period, the household receives a lump-sum nominal transfer  $T_t$  from the central bank and another lump-sum nominal transfer  $\Pi_t$  that include profits from retailers and equity from entrepreneurs who exit business. The household supplies  $N_t$  units of labor at the wage rate  $W_t$  to entrepreneurs and, if unemployed, receives unemployment benefits  $B_t$  during period t. The household uses its income for consumption,  $C_t$ , and carries  $D_t$  deposits into period t+1, subject to the budget constraint

$$[R_{t-1}D_{t-1} + W_tN_t + \Pi_t + T_t + (1 - N_t)B_t]/P_t = C_t + D_t/P_t,$$
 (4)

for all  $t=0,1,2,\ldots^6$  Thus the household chooses  $\{C_t,D_t\}_{t=0}^\infty$  to maximize its utility (1) subject to the budget constraint (4) for all  $t=0,1,2,\ldots$  Letting  $\pi_t=P_t/P_{t-1}$  denote the gross inflation rate and  $\Lambda_t$  the non-negative Lagrange multiplier on the budget constraint (4), the first-order conditions for this problem are

$$\Lambda_t = e_t/C_t \tag{5}$$

and

$$\Lambda_t = \beta R_t E_t (\Lambda_{t+1} / \pi_{t+1}). \tag{6}$$

According to equation (5), the Lagrange multiplier must equal the households' marginal utility of consumption. Equation (6), once equation (5) is substituted in, is the households' Euler equation, which describes the optimal consumption decision.

## 3.2. The Labor Market

During each period t = 0, 1, 2, ..., the flow into employment results from the number of workers who survive from the exogenous separation and the number of new hires,  $H_t$ . Hence, total employment evolves according to

$$N_t = (1 - \delta_n)N_{t-1} + H_t, \tag{7}$$

where  $N_t$  and  $H_t$  represent the numbers of workers employed and hired by firm i in period t, and  $\delta_n$  is the exogenous separation rate,  $0 < \delta_n < 1$ . It is convenient to introduce the variable  $x_t$ , the job finding rate,

$$x_t = H_t/U_t, (8)$$

and assume, as in Blanchard and Galí (2010), full participation in the labor market such that

$$U_t = 1 - (1 - \delta_n) N_{t-1} \tag{9}$$

is the beginning-of-period unemployment.

Let  $\mathcal{W}_t^N$  and  $\mathcal{W}_t^U$  denote the expected income of an employed and unemployed worker, respectively. The employed worker earns a wage, suffers disutility from work, and may lose her job with probability  $\delta_n$ . Hence, the marginal value of a new match is

$$W_{t}^{N} = \frac{W_{t}}{P_{t}} - \chi_{t} \frac{N_{t}^{\phi}}{\Lambda_{t}} + \beta E_{t} \frac{\Lambda_{t+1}}{\Lambda_{t}} \left\{ [1 - \delta_{n} (1 - x_{t+1})] W_{t+1}^{N} + \delta_{n} (1 - x_{t+1}) W_{t+1}^{U} \right\}.$$
(10)

This equation states that the value of a job for a worker is given by the real wage reduced for the marginal disutility of working and the expected-discounted net gain from being either employed or unemployed during period t + 1.

The unemployed worker expects to move into employment with probability  $x_t$ . Hence, the marginal value of unemployment is

$$\mathcal{W}_{t}^{U} = \frac{B_{t}}{P_{t}} + \beta E_{t} \frac{\Lambda_{t+1}}{\Lambda_{t}} \left[ x_{t+1} \mathcal{W}_{t+1}^{N} + (1 - x_{t+1}) \mathcal{W}_{t+1}^{U} \right].$$
 (11)

This equation states that the value of unemployment is made up of unemployment benefits together with the expected-discounted capital gain from being either employed or unemployed during period t+1. Similarly to Nickell (1997), unemployment benefits are set as a proportion,  $\rho_b$ , of the established wage, such that  $B_t = \rho_b W_t$ , where  $\rho_b$  represents the replacement ratio.

320

The structure of the model guarantees that a realized job match yields some pure economic surplus. The sharing of this surplus between the worker and the firm is determined by the wage level. The wage is set according to the Nash bargaining solution. The worker and the firm split the surplus of their matches with the absolute share  $\eta$ ,  $0 < \eta < 1$ . The difference between equations (10) and (11) determines the worker's surplus. To keep the model simple, as in Pissarides (2000), we assume that the firm's surplus is given by the real cost per hire,  $\kappa$ . Hence, the total surplus from a match is the sum of the worker's and the firm's surpluses. The wage bargaining rule for a match is

$$\eta \kappa = (1 - \eta)(\mathcal{W}_t^{N} - \mathcal{W}_t^{U}).$$

Substituting equations (10) and (11) into this last equation produces the agreed wage,

$$W_{t}/P_{t} = \chi_{t} N_{t}^{\phi}/\Lambda_{t} + B_{t}/P_{t} + \kappa \left[ \eta / (1 - \eta) \right] \left[ 1 - \beta \left( 1 - \delta_{n} \right) \right] \times E_{t} \left( \Lambda_{t+1}/\Lambda_{t} \right) \left( 1 - x_{t+1} \right),$$
(12)

where  $\eta$  is the bargaining power of the worker. Equation (12) gives the wage consistent with the wage bargaining. It shows that the wage equals the disutility of working plus unemployment benefits together with current hiring costs as well as the expected savings in terms of the future hiring costs if the match continues in period t+1.

# 3.3. The Goods Market

As described, the production sector is composed of entrepreneurs, capital producers, and retailers indexed by  $i \in [0, 1]$ , characterized by staggered price setting, as in Calvo (1983).

The entrepreneurs. As in BGG, entrepreneurs use labor and capital to manufacture goods and borrow funds from financial intermediaries to acquire the capital used in the production process. Entrepreneurs are risk-neutral and face a constant probability  $\nu$  of surviving to the next period. This ensures that the entrepreneurs' net worth will never exceed the value of new capital acquisition. To finance new acquisitions, entrepreneurs issue debt contracts to cover the capital acquisition in excess of net worth.

During each period t = 0, 1, 2, ..., entrepreneurs acquire capital,  $K_{t+1}$ , at the real price  $q_t$ , such that the total cost of new capital acquisition is  $K_{t+1}q_t$ . The acquisition is financed using their net worth,  $\omega_t$ , and issuing debt contracts of the amount  $K_{t+1}q_t - \omega_t$  to financial intermediaries, who purchase debt using the households' deposits at the cost  $R_t$ .

As in BGG, we express the expected gross return of holding a unit of capital,  $E_t r_{t+1}^K$ , to depend on the expected return on capital and the expected marginal

financial cost, such that

$$E_t r_{t+1}^K = E_t \left[ \Xi_{t+1} \alpha \frac{Y_{t+1}}{K_{t+1}} + (1 - \delta_k) q_{t+1} \right] / q_t, \tag{13}$$

where  $\Xi_{t+1}$  is the real marginal cost at t+1,  $\Xi_{t+1}\alpha Y_{t+1}/K_{t+1}$  is the real marginal productivity of capital at t+1, and  $(1-\delta_k)q_{t+1}$  is the cost of acquiring a unit of capital at t+1. Equation (13) represents the demand for new capital and states that the return on capital depends inversely on the level of investment, because of diminishing returns.

Asymmetry of information between entrepreneurs and financial intermediaries and associated monitoring costs break down the Modigliani–Miller Theorem and make the entrepreneurs' external borrowing costs higher than internal funds. As shown in BGG, the external finance premium,  $S(\cdot)$ , depends on the entrepreneur's leverage ratio,  $K_{t+1}q_t/\omega_t$ , whose elasticity depends on the structure of the financial contracts.<sup>7</sup> In this setting, the external financing cost equals the premium for external funds plus the real opportunity cost of investing in risk-free deposits,

$$E_t r_{t+1}^K = E_t [S(\cdot)(R_t/E_t \pi_{t+1})], \qquad (14)$$

where  $R_t/E_t\pi_{t+1}$  is the real interest rate (i.e., the risk-free rate). Note that, as shown in BGG, the higher the leverage ratio, the higher the external finance premium (i.e.  $S'(\cdot) > 0$ ), and similarly, in the limiting case in which all the new acquisitions are financed through the entrepreneur's net worth, the external finance premium disappears, so that the cost of external finance equals the risk-free rate (i.e., S(1) = 1). Note that equation (14) represents the demand for capital, which up to a first-order approximation becomes

$$\hat{r}_{t+1}^{K} = \hat{R}_t - \hat{\pi}_{t+1} + \psi(\hat{q}_t + \hat{K}_{t+1} - \hat{\omega}_t),$$

where  $\psi$  is the elasticity of the external finance premium with respect to the leverage ratio and a circumflex superscript denotes the variable's deviation from its steady state.

As in BGG, the aggregate entrepreneurial net worth is given by

$$\omega_{t+1} = \nu \gamma_t \upsilon_t + (1 - \nu) g_t, \tag{15}$$

where  $\nu$  is the probability of the entrepreneurs surviving to the next period,  $\nu_t$  is the net worth at time t-1 of the entrepreneurs who are still in business at time t, and  $g_t$  is the transfer that surviving entrepreneurs receive from those who perish during the current period. The variable  $\gamma_t$  represents a shock to the entrepreneurial wealth and follows the autoregressive process

$$ln(\gamma_t) = \rho_{\gamma} ln(\gamma_{t-1}) + \varepsilon_{\gamma t},$$

where  $0 < \rho_{\gamma} < 1$ . The zero-mean, serially uncorrelated innovation  $\varepsilon_{\gamma t}$  is normally distributed with standard deviation  $\sigma_{\gamma}$ . The net worth of the entrepreneurs

who survive is equal to the ex post value of capital,  $r_t^K K_t q_{t-1}$ , minus the cost of borrowing,  $E_{t-1} r_t^K (K_t q_{t-1} - \omega_t)$ , such that

$$v_t = r_t^K K_t q_{t-1} - E_{t-1} r_t^K (K_t q_{t-1} - \omega_t).$$
 (16)

During each period t = 0, 1, 2, ..., entrepreneurs hire  $N_t$  units of labor from the households and  $K_t$  units of capital from the capital producers to produce  $Y_t$  units of goods according to the constant-returns-to-scale production technology,

$$Y_t = A_t K_t^{\alpha} N_t^{1-\alpha}, \tag{17}$$

where the aggregate technology,  $A_t$ , follows the autoregressive process

$$\ln(A_t) = \rho_a \ln(A_{t-1}) + \varepsilon_{at},\tag{18}$$

where  $0 < \rho_a < 1$ . The zero-mean, serially uncorrelated innovation  $\varepsilon_{at}$  is normally distributed with standard deviation  $\sigma_a$ . The capital stock evolves according to

$$K_{t+1} = (1 - \delta_k)K_t + z_t I_t, \tag{19}$$

where  $0 < \delta_k < 1$  is the capital depreciation rate and  $I_t$  is investment. The variable  $z_t$  represents a shock to the marginal efficiency of investment (MEI) and follows the autoregressive process

$$\ln(z_t) = \rho_z \ln(z_{t-1}) + \varepsilon_{zt},$$

where  $0 < \rho_z < 1$ . The zero-mean, serially uncorrelated innovation  $\varepsilon_{zt}$  is normally distributed with standard deviation  $\sigma_z$ . The entrepreneurs maximize their total value of profits, given by

$$E_0 \sum_{t=0}^{\infty} \beta^t \Lambda_t(\Theta_t/P_t), \tag{20}$$

subject to the constraints imposed by (7), (17), and (19). In equation (20), the term  $\beta^t \Lambda_t$  measures the marginal utility to the household of an additional dollar in profits received during period t and

$$\Theta_t/P_t = Y_t - N_t W_t/P_t - H_t \kappa - I_t q_t \tag{21}$$

for all t = 0, 1, 2, ... Thus, the entrepreneurs choose  $\{N_t, H_t, K_t, I_t\}_{t=0}^{\infty}$  to maximize the profit (21), subject to production technology (17), the law of employment accumulation (7), and the law of capital accumulation (19). Solving equation (7) for  $H_t$  and equation (19) for  $I_t$ , substituting the outcomes into equation (21), and letting  $\Xi_t$  denote the non-negative Lagrange multiplier on equation (17) yields the first-order conditions<sup>8</sup>

$$\frac{W_t}{P_t} = \frac{\Xi_t}{\Lambda_t} (1 - \alpha) \frac{Y_t}{N_t} - \kappa E_t \left[ 1 - \beta (1 - \delta_n) \frac{\Lambda_{t+1}}{\Lambda_t} \frac{1}{\pi_{t+1}} \right]$$
 (22)

and

$$\Lambda_t q_t = \beta E_t \left[ \Xi_{t+1} \alpha \frac{Y_{t+1}}{K_{t+1}} + \Lambda_{t+1} q_{t+1} (1 - \delta_k) \right].$$
 (23)

Equation (22) is the entrepreneurs' labor demand condition, which equates the real wage with the marginal product of labor minus the hiring costs to pay in period t plus the expected saving on the hiring costs foregone in period t+1 if the job is not dismissed. Equation (23) is the standard Euler equation for capital, which links the intertemporal marginal utility of consumption with the real remuneration of capital. Note that equation (22) gives the wage consistent with the firm's profit maximization. In equilibrium, the bargained wage (12) equates to the firm's wage (22).

Capital producers. During each period  $t=1,2,3,\ldots$ , capital producers manufacture capital goods and sell them to entrepreneurs. They use final goods from retailers and are subject to the quadratic capital adjustment costs  $(\chi_K/2)(I_t/K_t-\delta_k)^2K_t$ , so that asset price volatility contributes to the volatility in entrepreneurial net worth. Hence, capital producers choose  $\{I_t\}_{t=0}^{\infty}$  to maximize their profits:

$$q_t I_t - I_t - (\chi_K/2)(I_t/K_t - \delta_k)^2 K_t$$
.

This yields the first-order condition

$$q_t = 1 + (\chi_K)(I_t/K_t - \delta_k),$$
 (24)

which is the standard Tobin's Q equation for investment and represents the supply curve for new capital. Equation (24) equates the price of capital with its marginal adjustment cost. As in Kiyotaki and Moore (1997), equation (24) enables asset price volatility to affect the entrepreneurial net worth, an important mechanism of shock propagation in BGG.

Retailers. There is a continuum of monopolistically competitive retailers indexed by  $i \in [0, 1]$ . Retailers buy goods from entrepreneurs, transform each unit of these goods into a unit of retail goods, and resell them at an established price. During each period  $t = 0, 1, 2, \ldots$ , each retailer i faces the following demand curve for its own product:

$$Y_t(i) = \left[P_t(i)/P_t\right]^{-\theta_t} Y_t,$$

where  $\theta_t$  is the time-varying elasticity of demand for each intermediate good, as first introduced by Ireland (2004) and Smets and Wouters (2007), which acts as a cost-push shock and follows the autoregressive process

$$\ln(\theta_t) = (1 - \rho_\theta) \ln(\theta) + \rho_\theta \ln(\theta_{t-1}) + \varepsilon_{\theta t}, \tag{25}$$

where  $\rho_{\theta} < 1$ . The zero-mean, serially uncorrelated innovation  $\varepsilon_{\theta t}$  is normally distributed with standard deviation  $\sigma_{\theta}$ . During each period  $t = 0, 1, 2, \ldots$ , each retail firm sets prices, as described by Calvo (1983), such that a fraction  $(1 - \varphi)$  of retail firms set a new price whereas the remaining fraction  $\varphi$  charge the previous

period's price updated for the steady-state inflation. Hence, firm i sets a new price  $P_t(i)$  at time t and maximizes

$$E_0 \sum_{k=0}^{\infty} (\beta \varphi)^k \left( \Lambda_{t+k} / \Lambda_t \right) \left\{ \left[ P_t(i) / P_t \right]^{-\theta_t} Y_{t+k} \left[ P_t(i) / P_{t+k} - \Xi_{t+k} \right] \right\},\,$$

where  $\Xi_t$  is the real marginal cost. First-order conditions for this problem are

$$P_{t}^{*}(i) = \frac{\theta_{t} \sum_{k=0}^{\infty} (\varphi \beta)^{k} E_{t} \left( \Lambda_{t+k} P_{t+k}^{\theta_{t}} Y_{t+k} \Xi_{t+k} \right)}{(\theta_{t} - 1) \sum_{k=0}^{\infty} (\varphi \beta \pi)^{k} E_{t} \left( \Lambda_{t+k} P_{t+k}^{\theta_{t} - 1} Y_{t+k} \right)},$$
 (26)

where  $P_t^*(i)$  is the price chosen by the retailer and  $P_t$  is the aggregate price index

$$P_{t} = \left[\varphi P_{t-1}^{1-\theta_{t}} + (1-\varphi)P_{t}^{*1-\theta_{t}}\right]^{\frac{1}{1-\theta_{t}}}.$$
 (27)

Using equations (26) and (27) yields the standard Phillips curve

$$\hat{\pi}_t = \beta E_t \hat{\pi}_{t+1} + k_p \left( \hat{\Xi}_t + \hat{\theta}_t \right), \tag{28}$$

where the coefficient  $k_p \equiv (1 - \beta \varphi)(1 - \varphi)/\varphi$ .

# 3.4. The Monetary Authority

During each period t = 0, 1, 2, ..., the monetary authority conducts monetary policy using a modified Taylor (1993) rule,

$$\ln(R_t/R) = \rho_y \ln(Y_t/Y_{t-1}) + \rho_\pi \ln(\pi_t/\pi) + \varepsilon_{vt}, \tag{29}$$

where R and  $\pi$  are the steady-state values of the nominal interest rate and inflation. The zero-mean, serially uncorrelated policy shock  $\varepsilon_{vt}$  is normally distributed with standard deviation  $\sigma_v$ . According to equation (29), the monetary authority adjusts the nominal interest rate in response to movements in output growth and inflation from their steady-state levels. As Clarida et al. (1998) show, this modeling strategy for the central bank consistently describes the conduct of monetary policy in the United States.<sup>9</sup>

# 3.5. Equilibrium and Solution

In a symmetric, dynamic equilibrium, all agents make identical decisions so that  $Y_t(i) = Y_t$ ,  $N_t(i) = N_t$ ,  $H_t(i) = H_t$ ,  $D_t(i) = D_t$ , and  $P_t(i) = P_t$  for all  $i \in [0, 1]$  and  $t = 0, 1, 2, \ldots$  In addition, the market-clearing conditions  $D_t = D_{t-1} = 0$  and  $T_t + (1 - N_t)B_t = 0$  must hold for all  $t = 0, 1, 2, \ldots$  The aggregate market-clearing condition states that output is the sum of consumption, investment, the aggregate costs of hiring, the adjustment costs of capital, and the monitoring costs of loans:  $T_t(i) = T_t(i)$ 

$$Y_t = C_t + I_t + H_t \kappa + (\chi_K/2) (I_t/K_t - \delta_k)^2 K_t.$$
 (30)

The model describes the behavior of 22 variables:  $\{Y_t, I_t, C_t, N_t, K_t, H_t, U_t, B_t, x_t, R_t, \pi_t, \omega_t, v_t, r_t^K, \Xi_t, q_t, W_t, \Lambda_t, e_t, \chi_t, A_t, \theta_t\}$ . The equilibrium is then described by the representative household's first-order conditions (5) and (6), the law of employment (7), the definition of the job finding rate (8), the definition of unemployment accumulation (9), the agreed wage (12), expected gross return of holding a unit of capital (13), the external financing cost (14), aggregate entrepreneurial net worth (15), the surviving entrepreneurs' net worth (16), the production technology (17), the labor demand equation (22), the cost of new capital (24), the law of capital accumulation (19), the Phillips curve (28), the monetary authority policy rule (29), the aggregate resource constraint (30), the definition of unemployment benefits ( $B_t = \rho_b W_t$ ), and the specifications of the disturbances for the preference shock (2), the labor supply shock (3), the technology shock (18), and the cost-push shock (25).

The equilibrium conditions do not have an analytical solution. Instead, the model's dynamics is characterized by log-linearizing them around the steady state. The solution to the system is derived using Klein (2000), which is a modification of Blanchard and Kahn (1980), and it takes the form of a state-space representation. This latter, as detailed in the following, can be used conveniently in the estimation procedure.

### 4. ESTIMATION AND FINDINGS

The econometric estimation uses U.S. quarterly data for output, unemployment, the nominal interest rate, inflation, real wages, investment, and the corporate interest rate spread for the sample period from 1970:1 through 2009:3. Output is defined as real gross domestic product, unemployment is defined as the civilian unemployment rate, the nominal interest rate is defined as quarterly averages of the Federal Funds rate, inflation is defined as the quarterly growth rate of the GDP deflator, real wages are defined as the real compensation in the nonfarm business sector, investment is defined as real gross private domestic investment, and the corporate interest rate spread is defined as the difference between corporate bond yields and the three-month treasury bill. All the data are taken from the FRED database. The data are demeaned, and the output and investment series are expressed in per capita terms prior to the estimation.

As in other similar studies, such as Christensen and Dib (2008), a first attempt to estimate the model led to unreasonable values for some parameters. More sensible results are obtained when these parameters are fixed prior to the estimation. Thus we calibrate the value of the following parameters. We set the production capital share,  $\alpha$ , equal to 0.33, a value commonly used in the literature. We set the discount factor,  $\beta$ , equal to 0.99 to generate an annual real interest rate of 4%, as in the data. We set the disutility parameter,  $\chi$ , equal to 2.5 to match the steady-state unemployment rate of approximately 6%, as in the data. The fraction of hiring costs of total output,  $\kappa$ , is set equal to 0.11, as in Blanchard and Galí (2010), so that hiring costs represent approximately 1% of total output. We set

the capital depreciation rate,  $\delta_k$ , equal to 0.025, as in King and Rebelo (1999), to produce a 10% annual depreciation rate. The steady-state value of the elasticity of substitution between intermediate goods,  $\theta$ , is set equal to 10, implying that the equilibrium mark-up is approximately equal to 11%, as suggested in Rotemberg and Woodford (1999). We set the capital adjustment cost parameter,  $\chi_k$ , equal to 0.25, as suggested in BGG. We calibrate the steady-state interest rate on external funds equal to the average of the business prime loan rate over the sample period, as in BGG and Christensen and Dib (2008). This gives a gross external finance premium,  $S(\cdot)$ , of about 1.03, or 3.0% annualized and on a net basis. We set the steady-state capital-to-asset ratio equal to 2. This value implies a firm leverage ratio, defined as the ratio of debt to assets, of 0.5. Finally, we set the survival rate of entrepreneurs,  $\nu$ , equal to 0.96, in line with BGG.

We estimate the remaining parameters  $\{\delta_n, \eta, \phi, \rho_b, \psi, \varphi, \rho_\pi, \rho_y, \rho_a, \rho_\theta, \rho_e, \rho_\chi, \rho_z, \rho_\gamma, \sigma_a, \sigma_\theta, \sigma_e, \sigma_\chi, \sigma_v, \sigma_z, \sigma_\gamma\}$  by using Bayesian methods, as described in Schorfheide (2000). The solution of the linearized DSGE model results in a state-space representation of the reduced form. The Kalman filter can be used to evaluate the likelihood function of the state-space model and this is then combined with the prior distribution of the parameters to derive the posterior for a given set of parameter values. To approximate the posterior distribution, we employ the random walk Metropolis–Hastings algorithm. We use 50,000 replications and discard the first 25,000 as burn-in. We save every twenty-fifth remaining draw. The sequence of retained draws is stable, providing evidence for convergence. 12

As detailed earlier, we estimate two versions of the model: first, a model with both labor market and financial frictions and, second, the standard BGG model with financial frictions only, obtained by setting the cost of posting a vacancy,  $\kappa$ , and the exogenous separation rate,  $\delta_n$ , equal to zero. In this way, we are able to empirically assess the difference between the two models and evaluate the contribution of labor market frictions over and above the BGG model with financial frictions. Table 1 reports the prior distributional forms, means, standard deviations, and 90% confidence intervals for the model that embeds both labor and financial frictions. The standard BGG model uses the same priors for the common parameters, and sets  $\kappa$  and  $\delta_n$  to zero. To enable comparison with the literature, we use the prior distributions for the shocks, the Calvo parameter, and monetary policy parameters from Smets and Wouters (2007). For the labor market parameters, we resort to a variety of studies. The prior mean of the job destruction rate,  $\delta_n$ , is set to 0.03, as estimated in Fujita and Ramey (2009); the prior mean of the wage bargaining parameter,  $\eta$ , is set to 0.5, which is standard in the literature; the prior mean of the inverse of elasticity of labor supply,  $\phi$ , is set to 1, similarly to Blanchard and Galí (2010); and the prior mean of the elasticity of the external finance premium with respect to a change in the leverage position of the entrepreneur,  $\psi$ , is set to 0.04, as in BGG. The prior distributions on these parameters are set large enough to cover the relevant domain.

To establish what theoretical framework fits the data more closely, we use the marginal log-likelihood of each model to compute the posterior odds ratio.

**TABLE 1.** Summary statistics for the prior distribution of the parameters

		Prior distribution					
Parameters		Density	Mean	Standard deviation	90% Interval		
$\delta_n$ Job destruct	ion rate	Beta	0.03	0.01	[0.008,0.052]		
η Wage barga		Beta	0.5	0.15	[0.198,0.802]		
$\phi$ Inverse of elasticity	01		1	0.05	[1.420,1.582]		
$\rho_{\rm b}$ Replacemen	nt ratio	Beta	0.35	0.01	[0.191, 0.523]		
ψ Elasticity of premium	the finance	Beta	0.04	0.01	[0.025,0.058]		
$\varphi$ Calvo price	parameter	Beta	0.4	0.15	[0.098, 0.702]		
$\rho_{\pi}$ Taylor rule inflation	response to	Gamma	1.5	0.2	[1.078,1.922]		
$ \rho_y $ Taylor rule output	response to	Gamma	0.25	0.12	[0.008,0.492]		
•		Autoregressive	e param	eters			
$\rho_a$ Technology		Beta	0.6	0.2	[0.201, 0.999]		
$\rho_{\theta}$ Cost-push		Beta	0.6	0.2	[0.201, 0.999]		
$\rho_e$ Preferences		Beta	0.6	0.2	[0.201, 0.999]		
$\rho_{\chi}$ Labor suppl	у	Beta	0.6	0.2	[0.201, 0.999]		
$\rho_z$ MEI		Beta	0.6	0.2	[0.201, 0.999]		
$\rho_{\gamma}$ Entrepreneu	rial wealth	Beta	0.6	0.2	[0.201,0.999]		
Standard deviations				Degrees of freedom			
$\sigma_a$ Technology		Inverse Gamma	0.1	10			
$\sigma_{\theta}$ Cost-push		Inverse Gamma	0.1	10			
$\sigma_e$ Preferences		Inverse Gamma	0.1	10			
$\sigma_{\chi}$ Labor suppl	у	Inverse Gamma	0.1	10			
$\sigma_v$ Monetary p	olicy	Inverse Gamma	0.1	10			
$\sigma_z$ MEI		Inverse Gamma	0.1	10			
$\sigma_{\gamma}$ Entrepreneu	rial wealth	Inverse Gamma	0.1	10			

The marginal or the integrated log-likelihood represents the posterior distribution, with the uncertainty associated with parameters integrated out, and therefore it also reflects the model prediction performance. The marginal likelihood is approximated using the modified harmonic mean, as detailed in Geweke (1999). Considering that this criterion penalizes overparameterization, the model with labor market frictions does not necessarily rank better if the extra frictions do not sufficiently help in explaining the data. From the last row of Table 2, the marginal log-likelihood associated with the model with both labor and financial frictions is equal to 2,143.7, whereas the one associated with the BGG model is equal to 2,050.8. To econometrically test the extent to which the model with

**TABLE 2.** Summary statistics for the posterior distribution of the parameters

			BGG (2)		BGG + labor market frictions (3)		
Parameters	(1)	Mean	5%	95%	Mean	5%	95%
$\delta_n$	Job destruction rate	_	_	_	0.05	0.034	0.062
η	Wage bargaining power	_	_	_	0.811	0.795	0.886
$\phi$	Inverse of the Frisch elasticity	1.251	1.023	1.343	1.451	1.258	1.642
$ ho_{ m b}$	Replacement ratio	0.367	0.343	0.421	0.385	0.311	0.454
$\psi$	Elasticity of the finance premium	0.039	0.025	0.043	0.041	0.038	0.049
$\varphi$	Calvo price parameter	0.738	0.698	0.792	0.612	0.593	0.692
$ ho_{\pi}$	Taylor rule response to inflation	1.664	1.567	1.975	1.812	1.662	1.992
$ ho_{ m y}$	Taylor rule response to output	0.957	0.826	1.354	1.327	0.932	1.442
	Aut	oregressi	ve para	meters			
$ ho_a$	Technology	0.962	0.956	0.981	0.983	0.965	0.992
$ ho_{ heta}$	Cost-push	0.736	0.671	0.818	0.851	0.797	0.932
$ ho_e$	Preferences	0.889		0.935	0.913	0.891	0.943
$ ho_\chi$	Labor supply	0.951		0.978	0.973	0.901	0.989
$ ho_z$	MEI	0.949	0.911	0.965	0.931	0.921	0.957
$ ho_{\gamma}$	Entrepreneurial wealth	0.952	0.948	0.967	0.925	0.916	0.952
	\$	Standard	deviation	ons			
$\sigma_a$	Technology	0.034	0.021	0.037	0.035	0.022	0.037
$\sigma_{ heta}$	Cost-push	0.055	0.041	0.063	0.052	0.045	0.055
$\sigma_e$	Preferences	0.028	0.019	0.034	0.031	0.021	0.036
$\sigma_\chi$	Labor supply	0.029	0.021	0.033	0.053	0.045	0.054
$\sigma_v$	Monetary policy	0.022	0.019	0.029	0.025	0.021	0.037
$\sigma_z$	MEI	0.027	0.019	0.032	0.023	0.018	0.033
$\sigma_{\gamma}$	Entrepreneurial wealth	0.042	0.039	0.043	0.048	0.036	0.052
Marginal lo	g-likelihood	2050.8			2143.7		

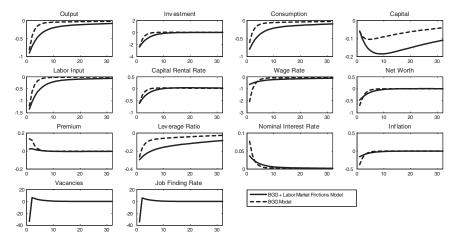
both financial and labor market frictions improves the fit of the data, we use the posterior odds ratio. This measure is computed as the difference between the marginal log-likelihood of the model that embeds both labor and financial frictions and the marginal log-likelihood of the BGG model with financial frictions only. The posterior odds ratio is equal to  $e^{92.9}$ , which represents very strong evidence in favor of the model with labor market frictions.<sup>13</sup>

Table 2 displays the value of the posterior mean of the parameters together with their lower 5% and upper 95% bounds. <sup>14</sup> Column (2) reports the BGG

model, and column (3) reports the model with both labor and financial frictions. The posterior mean estimates are remarkably close, indicating that parameter estimates are consistently and robustly estimated across the two different settings. This finding echoes those in Christensen and Dib (2008), De Graeve (2008) and Iacoviello and Neri (2010), who show that although financial frictions enhance more detailed functioning of the economy, they leave the values of the estimated parameters substantially unchanged from the standard New Keynesian model without financial frictions. The estimate of the job destruction rate,  $\delta_n$ , is equal to 0.04, indicating that on the average approximately 4% of jobs disappear in every quarter, which is in line with the recent estimates by Jolivet et al. (2006). The posterior mean of the wage bargaining parameter,  $\eta$ , is equal to 0.811, which is close to the estimate in Gertler et al. (2008). The posterior mean of the inverse of the Frisch intertemporal elasticity of substitution in labor supply,  $\phi$ , equals 1.451, which implies a labor supply elasticity approximately equal to 0.7. This value is consistent with that suggested by Rogerson and Wallenius (2007) and more generally with the calibrated values used in the macro literature, as advocated by King and Rebelo (1999). The posterior mean of the replacement ratio parameter,  $\rho_{\rm h}$ , is equal to 0.385, which is in line with the estimate in Nickell (1997). The posterior mean of the elasticity of the external financial premium parameter,  $\psi$ , is equal to 0.041, which is remarkably close to the value used in BGG and similar to the estimate in Christensen and Dib (2008). The posterior mean of the degree of nominal price rigidity,  $\varphi$ , is equal to 0.612, implying that firms change prices every two and a half quarters on average, which is lower than the empirical estimates of approximately one year in Sbordone (2002). Hence, the coexistence of labor and financial frictions enables the model to generate a degree of nominal price rigidity in line with estimates from microdata, as in Klenow and Kryvtsov (2008).

The parameters' estimates of the Taylor rule in equation (29) characterize the conduct of monetary policy. The estimate of the reaction coefficient to fluctuations of output growth,  $\rho_y$ , is 1.327, and the estimate of the reaction coefficient to fluctuations of inflation from the inflation target,  $\rho_{\pi}$ , is 1.812. These estimates suggest that the nominal interest rate reacts more strongly to fluctuation in inflation than output, in line with the estimates in Smets and Wouters (2007) and Ireland (2007) and the empirical evidence in Clarida et al. (1998).

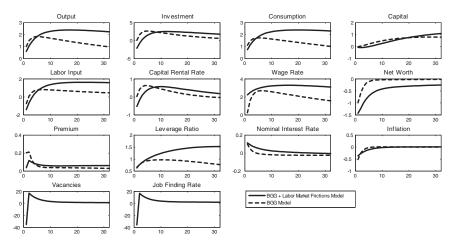
The estimates of the autocorrelation coefficients of the exogenous disturbances show that technology shocks are highly persistent, with the posterior mean of  $\rho_a$  equal to 0.983. On the other hand, preferences, labor supply, cost-push, MEI, and entrepreneurial wealth shocks are less so, with the posterior means of  $\rho_e$ ,  $\rho_\chi$ ,  $\rho_\theta$ ,  $\rho_z$ , and  $\rho_\gamma$  equal to 0.913, 0.973, 0.851, 0.931, and 0.925, respectively. The estimates of the volatility of the exogenous disturbances show that cost-push and labor supply shocks are slightly more volatile, with  $\sigma_\theta$  and  $\sigma_\chi$  equal to 0.052 and 0.053, respectively, whereas technology, monetary policy, preference, MEI, and entrepreneurial wealth shocks are of lower magnitude, with  $\sigma_a$ ,  $\sigma_v$ ,  $\sigma_\chi$ ,  $\sigma_z$ , and  $\sigma_\gamma$  equal to 0.035, 0.025, 0.031, 0.023, and 0.048, respectively. Clearly, these values suggest that differences among shocks are not sizable.



**FIGURE 1.** Impulse responses to one-standard-deviation monetary policy shock. Each entry shows the percentage point response of one of the model's variables to a one-standard-deviation monetary policy shock. The dashed line reports the response of the BGG model with financial frictions, and the solid line reports the response of the model that also includes labor market frictions.

To investigate how the variables of the model react to each shock, Figures 1–6 plot the impulse responses of selected variables to one standard deviation of the exogenous shocks. In each figure the dashed line shows the reaction of the BGG model with financial frictions only, and the solid black line shows the model that also includes labor market frictions.

Figure 1 shows the reaction of key aggregates to a one-standard-deviation monetary policy shock (i.e., contractionary monetary policy). The qualitative dynamics is similar across models, although the response of macroeconomic aggregates is stronger and more persistent in the model with labor market frictions. A monetary policy shock induces the firm to cut back on the input of production and the household to decrease consumption. Lower consumption generates a sharp fall in output, which in turn reduces inflation. Lower inflation, together with the rise in the nominal interest rate, increases the firm's cost of servicing its external debt, thereby reducing its net worth and raising the costs of external finance. Labor market frictions interact with financial frictions to generate two competing effects on aggregate fluctuations. On one hand, they dampen the reaction of inflation, which decreases the real cost of repaying existing debt. Hence, the fall in the firm's net worth is contained, and the associated cost of external finance is lower. A lower external finance premium should induce higher investment. However, investment is lower in the presence of labor market frictions. Why is the effect of the external finance premium contained? In the presence of labor market frictions, a positive monetary policy shock induces the firm to robustly reduce hiring on impact. Lower hiring decreases employment persistently, as from equation (7),

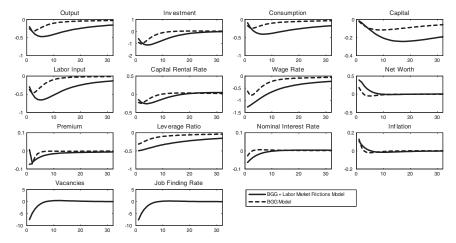


**FIGURE 2.** Impulse responses to one-standard-deviation technology shock. Each entry shows the percentage point response of one of the model's variables to a one-standard-deviation neutral technology shock. The dashed line reports the response of the BGG model with financial frictions, and the solid line reports the response of the model that also includes labor market frictions.

which reduces the return on capital and its demand. This process generates a contractionary effect on macroeconomic aggregates.

Figure 2 shows the reaction of key variables to a one-standard-deviation technology shock. Across the two models, output and consumption rise. Labor input falls because improved technology enables higher production with lower labor input for a given demand, as outlined in Galí (1999). The increase in technology reduces the unit cost of production, which lowers inflation. The fall in inflation increases the real cost of repaying existing debt, which reduces the firm's net worth. The decrease in the firm's value increases its leverage ratio and generates higher external financing costs. Hence the firm's cost of external finance rises. Note that in the model with labor market frictions, the firm's finance premium is lower, which in principle, as predicted by the financial accelerator channel, should lead to higher investment on impact. However, the contraction in investment is stronger for the model with labor market frictions. The reason for this is straightforward. In the presence of labor market frictions, the firm aggressively reduces hiring on impact. Employment falls and then slowly returns to equilibrium, which decreases the demand for capital and its value, thereby suppressing investment, output and consumption.<sup>15</sup>

Figure 3 shows the reaction of key variables to a one-standard-deviation costpush shock. In the aftermath of the shock, inflation rises and output falls sharply, which triggers a decrease in the nominal interest rate, as dictated by the Taylor rule. The fall in the nominal interest rate decreases the cost of servicing the external debt, which increases the firm's net worth and reduces the external finance



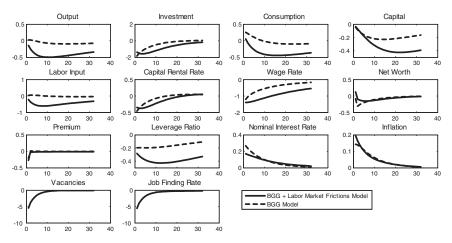
**FIGURE 3.** Impulse responses to one-standard-deviation cost-push shock. Each entry shows the percentage point response of one of the model's variables to a one-standard-deviation cost-push shock. The dashed line reports the response of the BGG model with financial frictions, and the solid line reports the response of the model that also includes labor market frictions.

premium. Note that in the model with labor market frictions, the external finance premium is lower because the firm's real cost of repaying existing debt falls, thereby generating a contained contraction in investment on impact. However, because of the fall in hiring, employment decreases and adjusts slowly, inducing a protracted contraction in the capital remuneration, its demand and consequently, investment and other macroeconomic aggregates.

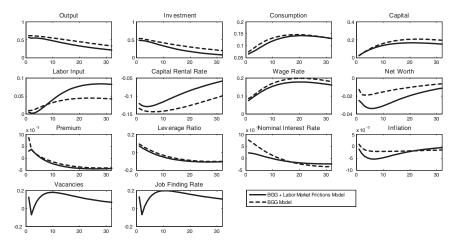
Figure 4 shows the response of key aggregates to a one-standard-deviation preference shock. In the model without labor frictions, inflation increases on impact and, because of the Taylor rule, the nominal interest rate increases. The strong increase in inflation decreases the cost of servicing the external debt, thereby raising the firm's net worth and decreasing the costs of external finance, which generates a lower fall in investment in the aftermath of the shock.

Figure 5 shows the response of key aggregates to a one-standard-deviation MEI shock. Labor market frictions reduce the reaction of inflation to shocks, decreasing the external finance premium and therefore dampening the response of the variables to the shock. However, the qualitative responses of the variables are similar across the different model specifications.

Figure 6 shows the response of key aggregates to a one-standard-deviation entrepreneurial wealth shock. In response to the shock, net worth increases and the external finance premium falls, thereby increasing investment and output. In the presence of labor market frictions, the firm aggressively hires workers, whose effect is to further increase employment, output and support investment. Therefore labor market frictions amplify the effect of the shock.

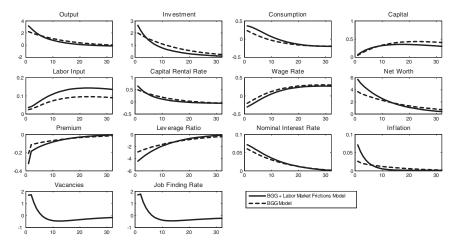


**FIGURE 4.** Impulse responses to one-standard-deviation preference shock. Each entry shows the percentage point response of one of the model's variables to a one-standard-deviation preference shock. The dashed line reports the response of the BGG model with financial frictions, and the solid line reports the response of the model that also includes labor market frictions.



**FIGURE 5.** Impulse responses to one-standard-deviation MEI shock. Each entry shows the percentage point response of one of the model's variables to a one-standard-deviation MEI shock. The dashed line reports the response of the BGG model with financial frictions, and the solid line reports the response of the model that also includes labor market frictions.

Looking across all these impulse responses provides some insight into how the presence of labor market frictions affects the transmission mechanism of a standard New Keynesian framework with financial frictions. For all shocks, with the exception of preference shocks, the presence of labor market frictions does



**FIGURE 6.** Impulse responses to one-standard-deviation entrepreneur wealth shock. Each entry shows the percentage point response of one of the model's variables to a one-standard-deviation entrepreneur wealth shock. The dashed line reports the response of the BGG model with financial frictions, and the solid line reports the response of the model that also includes labor market frictions.

not affect the sign of the variables' response to shocks. This result is similar to those of Christensen and Dib (2008), De Graeve (2008), and Iacoviello and Neri (2010), who show that adding a more detailed structure of the banking sector to the standard BGG model leaves the variables' response to shocks broadly unchanged. However, we find that labor market frictions amplify the reaction of key macroeconomic variables such as output, investment, and the input of production to technology, monetary policy, and entrepreneurial wealth shocks. Moreover, irrespective of the shock, labor market frictions increase the persistence of key macroeconomic variables because of the sluggish adjustment of employment.

To understand the extent to which movements of each variable are explained by each shock, Table 3 reports the asymptotic forecast error variance decompositions of selected variables. Each left entry reports the statistics from the BGG model with financial and labor market frictions, whereas each right entry reports the statistics from the BGG model with financial frictions only. The results show that in the BGG model with labor market frictions, technology shocks explain short-run movements in output, consumption, and inflation, whereas nominal interest rate shocks play an important role in driving short-run fluctuations in the nominal interest rate and a supporting role in inflation and output. On the other hand, in the long run, technology shocks play a primal role in output and consumption, whereas preference shocks explain a sizable fraction of fluctuations in the nominal interest rate, and entrepreneurial wealth is important for fluctuations in investment. This last finding is similar to that of Christiano et al. (2011). Nominal interest rate shocks compete with technology and preference shocks to explain long-run movements in inflation. The results in the BGG model with financial frictions only are similar.

	Output	Consumption	Investment	Inflation	Interest Rate				
	One quarter								
$\sigma_a$	58.4-46.4	53.3-48.1	1.1–1.0	60.1-53.8	26.1-15.4				
$\sigma_v$	34.1-40.2	4.4-18.5	1.0-5.9	28.2-32.4	32.5-12.4				
$\sigma_{ heta}$	2.7 - 5.5	0.2-1.5	0.6 - 1.6	1.2 - 4.7	5.9-2.5				
$\sigma_e$	1.6-0.2	0.1-2.1	2.5-2.1	3.7-4.0	13.0-55.3				
$\sigma_{\chi}$	1.2 - 3.1	0.8 - 6.4	0.9 – 9.5	0.9 - 0.3	1.1-5.8				
$\sigma_z$	0.1 - 0.1	0.1 - 0.1	0.2 – 0.4	0.0 – 0.1	0.0 – 0.1				
$\sigma_{\gamma}$	1.9-4.4	41.1–23.2	93.7-79.6	5.9-4.8	21.4-8.4				
	One year								
$\sigma_a$	70.3-74.3	54.9-55.9	1.1–24.7	55.7-48.8	19.6-8.5				
$\sigma_v$	13.5-10.7	5.2-11.5	2.7-2.3	24.6-28.4	16.5-6.2				
$\sigma_{ heta}$	5.4-3.8	1.8-2.2	1.9-1.7	1.4-4.2	6.3 - 1.5				
$\sigma_e$	4.7 - 0.1	1.1-1.0	4.4-3.8	8.4-4.5	24.0-59.2				
$\sigma_{\chi}$	0.9 - 2.9	2.5-7.8	0.5 - 0.9	1.5 - 7.7	1.4-9.1				
$\sigma_z$	0.1 - 0.1	0.0 – 0.1	0.1 - 0.1	0.0 – 0.0	0.0 – 0.0				
$\sigma_{\gamma}$	5.3-8.1	34.5-21.5	89.3-66.6	8.4-6.4	32.3-15.4				
Five years									
$\sigma_a$	77.8-80.2	74.0-72.0	13.0-21.7	52.4-42.9	12.1-6.5				
$\sigma_v$	2.1-4.1	1.5-7.3	1.1-2.1	22.8-23.2	7.8 - 2.9				

**TABLE 3.** Asymptotic forecast error variance decomposition

*Notes*: Each cell reports the forecast variance decomposition from the BGG model with labor market frictions (left entry) against the same statistics from the BGG model with financial frictions only (right entry).

2.1 - 1.3

6.5 - 3.6

1.3 - 9.6

0.1 - 0.1

75.9-61.7

1.4 - 3.9

13.2 - 7.5

1.5 - 15.0

0.0 - 0.0

8.7 - 7.4

3.3 - 1.1

32.8 - 62.3

0.8 - 5.7

0.0 - 0.0

43.2-21.4

3.4 - 1.2

8.2 - 0.1

0.7 - 8.6

0.1 - 0.0

7.8 - 5.8

 $\sigma_{\theta}$ 

 $\sigma_{\chi}$ 

 $\sigma_z$ 

 $\sigma_{\gamma}$ 

2.6 - 0.8

5.9-0.6

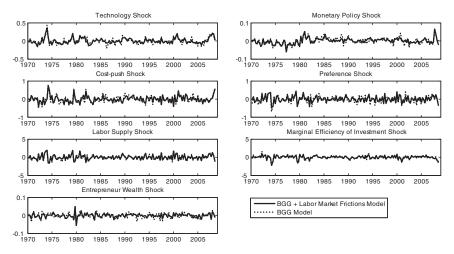
4.2 - 6.9

0.0 - 0.0

11.7 - 12.5

However, labor supply shocks are more important in explaining movements in the data, and preference shocks explain the bulk of long-run fluctuations in the nominal interest rate.

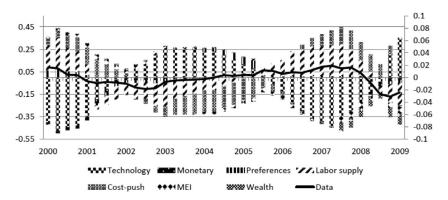
To detail how the exogenous shocks have evolved during the estimation period, Figure 7 plots estimates of the shocks using the Kalman smoothing algorithms from the state-space representation of the estimated models. The estimated shocks are similar across the model with financial frictions only (dashed line) and the model that also includes labor market frictions (solid line). In addition, we find that the magnitude of shocks has somewhat decreased in the period from the mid-1980s until the late 2000s and that the volatility of monetary policy shocks declined during the same period. These findings corroborate the empirical results in Sims and Zha (2006), Benati and Mumtaz (2007), and Gambetti et al. (2008), which detected a period of macroeconomic stability generated by a lower volatility of shocks in the United States from the mid-1980s until 2008.



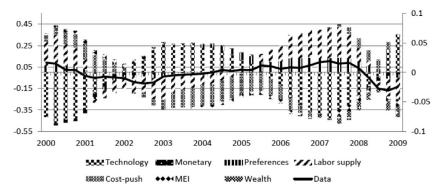
**FIGURE 7.** Smoothed estimates of the shocks. Each entry shows the shock estimate using the Kalman smoothing algorithms from the state-space model with financial frictions only (dashed line) and the model that also includes labor market frictions (solid line).

To investigate how shocks contribute to observed movements in economic activity, Figure 8 reports the historical variance decomposition of each shock to output from 2000 onward for the BGG model with financial and labor market frictions (panel A) and the BGG model with financial frictions only (panel B). In general, across the two models, four facts stand out. First, technology shocks contribute negatively to output in the late 1990s, but their contribution turns positive after the 2001 recession, as in Smets and Wouters (2007). In the mid-2000s, their contribution turns negative and then returns to positive over the end of the sample period, as in Gali et al. (2012). Second, demand shocks (labor supply shocks) contribute positively to output before 2001, but their contribution turns negative in the mid-2000s, similarly to Smets and Wouters (2007), and then returns to positive from mid-2005 on, as in Gali et al. (2012). Third, shocks to the entrepreneurial wealth contribute negatively to output since 2007 onward, whereas their contribution is limited in earlier years. This echoes the findings in Christiano et al. (2011), who also establish a similar contribution of entrepreneurial wealth shocks in a model estimated on Swedish data. Fourth, the contribution of MEI shocks over the sample period is limited. This result is in line with Christiano et al. (2011). Finally, a comparison between panels A and B shows that although estimated contributions of the shocks to historical movements in output are similar across the two models, preference shocks make a more sizeable contribution in the model that includes both labor and financial frictions. As discussed in Smets and Wouters (2007), preference shocks can be interpreted as risk premium shocks because they introduce a wedge between the riskless rate on bonds and the return on assets held by the household. Equation (23), once equation (5) is substituted in, links the risk premium shocks with the return on assets. It shows that asset

#### A: BGG Model



B: BGG + Labor Market Frictions Model



**FIGURE 8.** Historical variance decomposition of output. Panel A (Panel B) shows the historical variance decomposition of output in the BGG (BGG + labor market frictions) model. The solid line reports output in the data.

return depends on the marginal product of capital, expected asset return, and risk premium. In the presence of labor market frictions, employment adjusts slowly to shocks, and the marginal product of capital is less sensitive to fluctuations because of the complementarity between inputs of production in Cobb—Douglas technology. Hence, shocks to the risk premium move sharply in reaction to changes in the return on assets, and they have a greater contribution to movements in output.

## 5. CONCLUSION

This paper has investigated the interactions between labor and financial frictions using a dynamic stochastic general equilibrium model. Our modeling strategy involved setting up a standard New Keynesian model with financial frictions, as

in BGG, enriched with labor market frictions, as in Blanchard and Galí (2010). To establish the importance of labor market frictions and their interaction with financial frictions, we estimated two versions of the model using macroeconomic time-series data for the United States from the 1970s on: first, a version characterized by financial frictions only, as in BGG, and second, a version that also allows for labor market frictions. The econometric estimation establishes that the data strongly prefer the model with both labor and financial frictions. Labor market frictions generate two effects on aggregate fluctuations. On one hand, they dampen aggregate fluctuations because of the lower external finance premium induced by the reduction in the real cost of repaying existing debt. On the other hand, they amplify the effect of financial frictions because robust changes in hiring lead to large movements in employment, in the return on capital, and consequently in investment that reinforce the original effect of financial frictions. The overall effect depends on the nature of the shock. The econometric estimation establishes that for monetary policy, technology, and entrepreneurial wealth shocks, labor market frictions amplify the effect of financial frictions, whereas for cost-push, labor supply, MEI, and preference shocks they dampen aggregate fluctuations.

The analysis of this paper is conducted using labor market frictions based on the labor market search paradigm and financial market frictions based on asymmetric information in credit markets, which is only one possible way of analyzing the links between labor and financial frictions. It would be interesting to establish whether the same results carry over to other environments, such as models with an articulated banking sector [Christiano et al. (2010) and Dib (2010)], models with a well-defined housing sector [Iacoviello (2005) and Rubio (2011)], and models with endogenous job destruction [Den Haan et al. (2000) and Zanetti (2011)]. To establish to what extent the results hold for refinements of the theoretical framework remains an outstanding task for future research.

# **NOTES**

- 1. Recent noticeable contributions are Christensen and Dib (2008), De Graeve (2008), and Nolan and Thoenissen (2009), among others.
- 2. For a recent overview of the frequency of price adjustments and its implications for macroeconomic models, see Nakamura and Steinsson (2008) and references therein.
- 3. See, among others, Merz (1995), Andolfatto (1996), and more recently Hall (1999), Gertler and Trigari (2009), and references therein.
- 4. Because the focus of this paper is on the effects of the links between labor and financial frictions, we model labor market frictions in the form of a cost per hire, as in Blanchard and Galí (2010). We opt for this theoretical framework because when hiring costs are absent, the model nests the standard BGG model and therefore enables a straightforward comparison of the two theoretical settings. Despite this parsimonious approach to embedding labor market frictions, the theoretical model is able to capture important labor market stylized facts, as shown in Galí (2011). A more sophisticated alternative is to model the labor market as in Gertler et al. (2008) by introducing a matching technology and a staggered wage-setting mechanism, but this framework would substantially complicate the comparison across models without altering the contribution of labor market frictions. Extending the analysis to a more sophisticated theoretical framework where nominal price rigidities also play a role in the dynamics of the model would certainly be a useful extension for future research.

- 5. Differently from the original BGG model, borrowers sign a debt contract that specifies a fixed nominal interest rate. Therefore the loan repayment (in real terms) depends on the ex post real interest rate. An unanticipated increase (decrease) in inflation reduces (increases) the real cost of debt repayment.
- 6. As in Merz (1995) and Andolfatto (1996), to avoid distributional issues from heterogeneity in income, members of the household are able to perfectly insure each other against fluctuations in income.
- 7. BGG reports the complete derivation of the external finance premium and its elasticity to the leverage ratio.
- 8. Note that the non-negative Lagrange multiplier  $\Xi_t$  can also be interpreted as the entrepreneur's real marginal cost.
- 9. Note that equation (29) does not include a lagged interest rate because the presence of output growth already internalizes the effect of past interest rate movements on the conduct of monetary policy. Christensen and Dib (2008) use a similar formulation in an estimated model with financial frictions, as does Galí (2011) in a model with labor market frictions. As a robustness check, we have estimated the model including a lagged interest rate in equation (29) and established that the results remain similar across different specifications.
- 10. Note that because the costs of monitoring loans have a small impact on the dynamics of the model, as detailed in BGG and Gilchrist and Leahy (2002), we can safely abstract from them.
- 11. Note that the model that embeds labor market frictions nests the standard BGG model once the cost of posting a vacancy is set to zero,  $\kappa=0$ , and the exogenous separation parameter is set to zero,  $\delta_n=0$ .
  - 12. An Appendix that details evidence on convergence is available on request from the authors.
- 13. As a robustness check, we have estimated the two competing models with more diffuse priors and established that the model with labor market frictions fits the data more closely. In addition, we have investigated how the fit of a model with labor market frictions only compares with those of the alternative specifications. As shown in Christensen and Dib (2008), when the elasticity of the external finance premium with respect to the leverage ratio  $\psi$  is set equal to zero, the dynamics related with the financial accelerator is not present. The marginal log-likelihood associated with the model with labor market frictions only is equal to 2,098.2, which shows that the model with both labor and financial frictions fits the data better.
- 14. It is worth noting that the prior and posterior distributions of the parameters are different, supporting the presumption that the data are informative about the values of the estimated parameters. An Appendix that shows the prior and posterior densities for each estimated parameter is available upon request from the authors.
- 15. This response corroborates the findings in Mandelman and Zanetti (2014), who show that labor market frictions are able to generate a fall in hiring that induces a negative response of employment to a positive productivity shock.
- 16. It is worth noting that Christiano et al. (2011) detect differences in the parameter estimates in a small open economy model with labor and financial frictions.

## REFERENCES

Andolfatto, D. (1996) Business cycles and labor market search. American Economic Review 86, 112–132.

Benati, L. and H. Mumtaz (2007). U.S. Evolving Macroeconomic Dynamics: A Structural Investigation. ECB working paper 746.

Bernanke, B., M. Gertler, and S. Gilchrist (1999) The financial accelerator in a quantitative business cycle framework. In Michael Woodford and John Taylor (eds.), *Handbook of Macroeconomics*. Amsterdam: North-Holland.

Blanchard, O.J. and J. Galí (2010) Labor market frictions and monetary policy: A New Keynesian model with unemployment. *American Economic Journal: Macroeconomics* 2, 1–30.

- Blanchard, O.J. and C. Kahn (1980) The solution of linear difference models under rational expectations. *Econometrica* 48, 1305–1311.
- Calvo, G. (1983) Staggered contracts in a utility maximizing framework. *Journal of Monetary Economics* 12, 383–398.
- Christensen, I. and A. Dib (2008) The financial accelerator in an estimated New Keynesian model. *Review of Economic Dynamics* 11, 155–178.
- Christiano, L.J., R. Motto, and M. Rostagno (2010) Financial Factors in Economic Fluctuations. ECB working paper 1192.
- Christiano, L.J., M. Trabandt, and K. Walentin (2011) Introducing financial frictions and unemployment into a small open economy model. *Journal of Economic Dynamics and Control* 35, 1999–2041.
- Christoffel, K., K. Kuester, and T. Linzert (2006) Identifying the Role of Labor Markets for Monetary Policy in an Estimated DSGE Model. ECB working paper 635.
- Chugh, S.K. (2009) Costly External Finance and Labor Market Dynamics. University of Maryland working paper.
- Clarida, R., J. Galí, and M. Gertler (1998) Monetary policy rules in practice: Some international evidence. *European Economic Review* 42, 1033–1067.
- De Graeve, F. (2008) The external finance premium and the macroeconomy: US post-WWII evidence. *Journal of Economic Dynamics and Control* 32, 3415–3440.
- Den Haan, W., G. Ramey, and J. Watson (2000) Job destruction and propagation of shocks. *American Economic Review* 90, 482–498.
- Dib, A. (2010) Banks, Credit Market Frictions and Business Cycles. Bank of Canada working paper 10–24.
- Ernst, E., S. Mittnik, and W. Semmler (2010) Global dynamics in a model with search and matching in labor and capital markets. *Journal of Economic Dynamics and Control* 34, 1651–1679.
- Fujita, S. and G. Ramey (2009) The cyclicality of separation and job finding rates. *International Economic Review* 50, 415–430.
- Galí, J. (1999) Technology, employment, and the business cycle: Do technology shocks explain aggregate fluctuations? *American Economic Review* 89, 249–271.
- Galí, J. (2011) Monetary policy and unemployment. In B. Friedman and M. Woodford (eds.), Handbook of Monetary Economics, Vol. 3A, 487–546. Amsterdam: North Holland.
- Galí, J., F. Smets, and R. Wouters (2012) Slow recoveries: A structural interpretation. *Journal of Money, Credit and Banking* 44, 9–30.
- Gambetti, L., E. Pappa, and F. Canova (2008) The structural dynamics of US output and inflation: What explains the changes? *Journal of Money, Credit and Banking* 40, 369–388.
- Gertler, M., L. Sala, and A. Trigari (2008) An estimated monetary DSGE model with unemployment and staggered nominal wage bargaining. *Journal of Money, Credit and Banking* 40, 1713–1764.
- Gertler, M. and A. Trigari (2009) Unemployment fluctuations with staggered Nash wage bargaining. Journal of Political Economy 117, 38–86.
- Geweke, J. (1999) Using simulation methods for Bayesian econometric models: Inference, development, and communication. *Econometric Reviews* 18, 1–73.
- Gilchrist, S. and J.V. Leahy (2002) Monetary policy and asset prices. *Journal of Monetary Economics* 49, 75–97.
- Hall, R. (1999) Labor market frictions and unemployment fluctuations. In M. Woodford and J. Taylor (eds.), Handbook of Macroeconomics, Vol. IB, pp. 1137–1170. Amsterdam: Elsevier.
- Iacoviello, M. (2005) House prices, borrowing constraints and monetary policy in the business cycle. *American Economic Review* 95, 739–764.
- Iacoviello, M. and S. Neri (2010) Housing market spillovers: Evidence from an estimated DSGE model. American Economic Journal: Macroeconomics 2, 125–164.
- Ireland, P.N. (2004) Technology shocks in the New Keynesian model. Review of Economics and Statistics 86, 923–936.
- Ireland, P.N. (2007) Changes in the Federal Reserve's inflation target: Causes and consequences. Journal of Money, Credit and Banking 39, 1851–1882.

- Jolivet, G., F. Postel-Vinay, and J.M. Robin (2006) The empirical content of the job search model: Labor mobility and wage distributions in Europe and the US. *European Economic Review* 50, 877–907.
- King, R. and S. Rebelo, (1999) Resuscitating real business cycle. In M. Woodford and J. Taylor (eds.), *Handbook of Macroeconomics*, Vol. IB, pp. 927–1007. Amsterdam: Elsevier.
- Kiyotaki, N. and J.H. Moore, (1997) Credit cycles. Journal of Political Economy 105, 211-248.
- Klein, P. (2000) Using the generalized Schur form to solve a multivariate linear rational expectations model. *Journal of Economic Dynamics and Control* 24, 1405–1423.
- Mandelman, F. and F. Zanetti (2014) Flexible prices, labor market frictions and the response of employment to technology shocks. *Labour Economics* 26, 94–102.
- Merz, M. (1995) Search in the labor market and the real business cycle. *Journal of Monetary Economics* 36, 269–300.
- Nakamura, E. and J. Steinsson (2008) Five facts about prices: A reevaluation of menu cost models. *Quarterly Journal of Economics* 123, 1415–1464.
- Nickell, S. (1997) Unemployment and labor market rigidities: Europe versus North America. *Journal of Economic Perspectives* 11, 55–74.
- Nolan, C. and C. Thoenissen (2009) Financial shocks and the US business cycle. *Journal of Monetary Economics* 56, 596–604.
- Petrosky-Nadeau, N. (2009) Credit, Vacancies and Unemployment Fluctuations. GSIA working paper 2009-E27, Tepper School of Business, Carnegie Mellon University.
- Petrosky-Nadeau, N. and E. Wasmer (2013) The cyclical volatility of labor markets under frictional financial markets. *American Economic Journal: Macroeconomics* 5, 193–221.
- Pissarides, C. (2000). Equilibrium Unemployment Theory. Cambridge, MA: MIT Press.
- Rogerson, R. and J. Wallenius (2007) Micro and Macro Elasticities in a Life Cycle Model with Taxes. NBER working paper 13017.
- Rotemberg, J. and M. Woodford (1999) The cyclical behavior of prices and costs. In J. B. Taylor and M. Woodford (eds.), *Handbook of Macroeconomics*, 1st ed., Vol. 1, Chap. 16, pp. 1051–1135. Amsterdam: Elsevier.
- Rubio, M. (2011) Fixed and variable-rate mortgages, business cycles and monetary policy. *Journal of Money, Credit and Banking* 43, 657–688.
- Sbordone, A. (2002) Prices and unit labor costs: A new test of price stickiness. *Journal of Monetary Economics* 49, 265–292.
- Schorfheide, F. (2000) Loss function-based evaluation of DSGE models. *Journal of Applied Econometrics* 15, 645–670.
- Sims, C. and T. Zha (2006) Were there regime switches in U.S. monetary policy? *American Economic Review* 96, 54–81.
- Smets, F. and R. Wouters (2007) Shocks and frictions in US business cycles: A Bayesian DSGE approach. American Economic Review 97, 586–606.
- Taylor, J. (1993) Discretion versus policy rules in practice. Carnegie-Rochester Conference Series on Public Policy 39, 195–214.
- Thomas, C. (2011) Search frictions, real rigidities and inflation dynamics. *Journal of Money, Credit and Banking* 43, 1131–1164.
- Wasmer, E. and P. Weil (2004) The macroeconomics of labor and credit market imperfections. *American Economic Review* 94, 944–963.
- Zanetti, F. (2011) Labor market institutions and aggregate fluctuations in a search and matching model. *European Economic Review* 55, 644–658.