## Phosphine-Free Suzuki—Miyaura Cross-Coupling in Aqueous Media Enables Access to 2-*C*-Aryl-Glycosides

2012 Vol. 14, No. 7 1728–1731

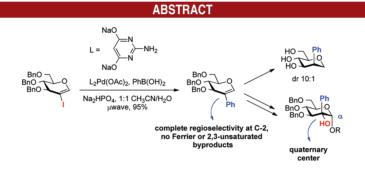
ORGANIC LETTERS

Isidro Cobo,<sup>†,‡</sup> M. Isabel Matheu,<sup>‡</sup> Sergio Castillón,<sup>‡</sup> Omar Boutureira,<sup>\*,†,‡</sup> and Benjamin G. Davis<sup>\*,†</sup>

Department of Chemistry, University of Oxford, Chemistry Research Laboratory, 12 Mansfield Road, Oxford OX1 3TA, U.K., and Departament de Química Analítica i Química Orgànica, Universitat Rovira i Virgili, C/Marcel·lí Domingo s/n, 43007 Tarragona, Spain

omar.boutureira@urv.cat; ben.davis@chem.ox.ac.uk

## Received February 7, 2012



A general strategy for the synthesis of 2-aryl-glycals and their elaboration to 2-C-aryl- $\alpha$ -glycosides and 1,5-anhydro-2-C-aryl-2-deoxy alditols are described. The use of reliable, efficient phosphine-free Suzuki—Miyaura cross-coupling of 2-iodoglycals in aqueous media as a key step proceeds with complete regioselectivity at C-2 and enables access to 2-aryl-glycals with different configurations in excellent yields.

*C*-Arylglycosides are members of the *C*-glycosides<sup>1</sup> family of carbohydrate mimetics, and their synthesis has attracted considerable interest due to the presence of such motifs in several naturally occurring bioactive products.<sup>2</sup> Many methods have been developed for the synthesis of 1-*C*-arylglycosides where a carbon atom substitutes the anomeric glycosidic oxygen.<sup>3</sup> The most common method for 1-*C*-arylglycosides synthesis involves the use of transition-metal-catalyzed reactions, in particular, the addition of organometallic species to the sp<sup>2</sup>-hybridized anomeric center of glycals.<sup>4</sup> Regioselectivity may be efficiently controlled using a directing halogen atom at the anomeric position<sup>5</sup> (e.g., 1-haloglycals). However, and when this regiocontrol element is missing, reactions often lead to the formation of Ferrier and other 2,3-unsaturated products due to  $\beta$ -elimination processes.<sup>4–7</sup> Although the high demand for functionalized 1-*C*-arylglycosides has stimulated

<sup>&</sup>lt;sup>†</sup>University of Oxford.

<sup>&</sup>lt;sup>‡</sup>Universitat Rovira i Virgili.

 <sup>(1) (</sup>a) Štambaský, J.; Hocek, M.; Kočovský, P. Chem. Rev. 2009, 109, 6729. (b) Levy, D. E.; Tang, C. The Chemistry of C-Glycosides; Elsevier: Oxford, 1995. (c) Yuan, X.; Linhardt, R. J. Curr. Top. Med. Chem.
 2005, 5, 1393. (d) Du, Y.; Linhardt, R. J.; Vlahov, I. R. Tetrahedron 1998, 54, 9913. (e) Beau, J.-M.; Gallagher, T. Top. Curr. Chem. 1997, 187, 1. (f) Sinay, P. Pure Appl. Chem. 1997, 69, 459. (g) Postema, M. H. D. Tetrahedron 1992, 48, 8545.

<sup>(2) (</sup>a) Bililign, T.; Griffith, B. R.; Thorson, J. S. *Nat. Prod. Rep.* **2005**, 22, 742. (b) Hultin, P. G. *Curr. Top. Med. Chem.* **2005**, 5, 1299. (c) Zou, W. *Curr. Top. Med. Chem.* **2005**, 5, 1363. (d) Moose, E. V.; Ben, R. N. *Curr. Top. Med. Chem.* **2005**, 5, 1351. (e) Compain, P.; Martin, O. R. *Bioorg. Med. Chem.* **2001**, 9, 3077. (f) Nicotra, F. *Top. Curr. Chem.* **1997**, 187, 55.

<sup>(3) (</sup>a) Subrahmanyam, A. V.; Palanichamy, K.; Kaliappan, K. P. *Chem.—Eur. J.* **2010**, *16*, 8545 and references therein. (b) Lee, D. Y. W.; He, M. *Curr. Top. Med. Chem.* **2005**, *5*, 1333. (c) Martin, S. F. *Pure Appl. Chem.* **2003**, *75*, 63.

<sup>(4) (</sup>a) Xiang, S.; Cai, S.; Zeng, J.; Liu, X.-W. Org. Lett. 2011, 13, 4608. (b) Bai, Y.; Leow, M.; Zeng, J.; Liu, X.-W. Org. Lett. 2011, 13, 5648. (c) Xiong, D.-C.; Zhang, L.-H.; Ye, X.-S. Org. Lett. 2009, 11, 1709. (d) Li, H.-H.; Ye, X.-S. Org. Biomol. Chem. 2009, 7, 3855. (e) de la Figuera, N.; Forns, P.; Fernández, J.-C.; Fiol, S.; Fernández-Forner, D.; Albericio, F. Tetrahedron Lett. 2005, 46, 7271. (f) Ramnauth, J.; Poulin, O.; Rakhit, S.; Maddaford, S. P. Org. Lett. 2001, 3, 2013.

<sup>(5) (</sup>a) Koester, D. C.; Liebeling, M.; Neufeld, R.; Werz, D. B. Org. Lett. **2010**, *12*, 3934. (b) Potuzak, J. S.; Tan, D. S. Tetrahedron Lett. **2004**, *45*, 1797. (c) Somsák, L. Chem. Rev. **2001**, *101*, 81. (d) Jeanneret, V.; Meerpoel, L.; Vogel, P. Tetrahedron Lett. **1997**, *38*, 543.

<sup>(6)</sup> Daves, G. D., Jr. Acc. Chem. Res. 1990, 23, 201.

extensive studies on metal-catalyzed C–C bond-forming reactions,<sup>8</sup> the development of more efficient methods that involve arylation at other positions is highly desirable. *C*-Functionalizations at other positions of the sugar ring leading to *C*-branched sugars are by far less explored because they usually require many steps,<sup>9</sup> the use of strongly basic organolithium and Grignard reagents,<sup>10</sup> or the use of toxic reagents such as tin or mercury.<sup>11</sup> Particularly, the synthesis of 2-*C*-aryl-modified-carbohydrates<sup>12</sup> is rare, even though they are of potential interest for the development of new biologically active carbohydrate mimetics.

We envisaged a general strategy for accessing 2-arylglycals (Scheme 1) as key intermediates for synthesizing 2-*C*arylglycosides. We anticipated that this could be achieved through the use of 2-haloglycals as privileged starting materials for this transformation featuring a regiocontrol element at the desired C-2 position.<sup>13–15</sup> Herein we report a general and efficient method for the synthesis of 2-arylglycals **9** with different configurations under relatively mild conditions by an aqueous, phosphine-free Suzuki– Miyaura cross-coupling of 2-iodoglycals **5–8** with aryl boronic acids in the presence of an inexpensive Pd complex<sup>16</sup> (Scheme 1).

Although iodo-derivates are preferable over chlorine or bromine for these reactions<sup>17</sup> they are less used, probably due to the lack of a general method for their preparation.<sup>18</sup> Thus, starting 2-iodoglycals 5-8 were prepared by treating alkenyl sulfanyl derivatives 1 or commercially available glycals 2 with iodonium reagents in aqueous media to

(10) Cleator, E.; McCusker, C. F.; Steltzer, F.; Ley, S. V. *Tetrahedron Lett.* **2004**, *45*, 3077.

(11) Giese, B.; González-Gómez, J. A.; Witzel, T. Angew. Chem., Int. Ed. Engl. 1984, 23, 69.

(12) (a) Robinson, T. V.; Pedersen, D. S.; Taylor, D. K.; Tiekink,
E. R. T. J. Org. Chem. 2009, 74, 5093. (b) Maurya, S. K.; Hotha,
S. Tetrahedron Lett. 2006, 47, 3307. (c) Willson, M.; Perie, J. Spectrochim.
Acta Part A 1999, 55, 911. (d) Sugimura, H.; Osumi, K.; Koyama, T.
Chem. Lett. 1991, 20, 1379. (e) Augé, C.; Gautheron, C.; David, S.;
Malleron, A.; Cavayé, B.; Bouxom, B. Tetrahedron 1990, 46, 201. (f) Lee,
J. B.; Scalon, B. J. Chem. Soc. D 1969, 17, 955.

(13) (a) Hayashi, M.; Tsukada, K.; Kawabata, H.; Lamberth, C. *Tetrahedron* **1999**, *55*, 12287. (b) Hayashi, M.; Amano, K.; Tsukada, K.; Lamberth, C. J. Chem. Soc., Perkin Trans. 1 **1999**, 239. (c) Lamberth, C.; Bednarski, M. *Carbohydr. Lett.* **1995**, *1*, 369.

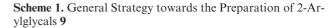
(14) Chemler, S. R.; Iserloh, U.; Danishefsky, S. J. Org. Lett. 2001, 3, 2949.

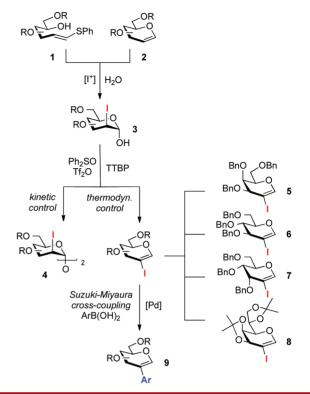
(15) (a) Leibeling, M.; Milde, B.; Kratzert, D.; Stalke, D.; Werz, D. B. *Chem.—Eur. J.* 2011, *17*, 9888. (b) Leibeling, M.; Koester, D. C.; Pawliczek, M.; Schild, S. C.; Werz, D. B. *Nat. Chem. Biol.* 2010, *6*, 199. (c) Leibeling, M.; Koester, D. C.; Pawliczek, M.; Kratzert, D; Dittrich, B.; Werz, D. B. *Bioorg. Med. Chem.* 2010, *18*, 3656.

(16) (a) Spicer, C. D.; Davis, B. G. Chem. Commun. 2011, 47, 1698.
(b) Chalker, J. M.; Wood, C. S. C.; Davis, B. G. J. Am. Chem. Soc. 2009, 131, 16346.

(17) (a) Gómez, A. M.; Pedregosa, A.; Valverde, S.; López, J. C. *Tetrahedron Lett.* **2003**, *44*, 6111. (b) Gómez, A. M.; Danelón, G. O.; Pedregosa, A.; Valverde, S.; López, J. C. *Chem. Commun.* **2002**, 2024.

(18) Rodríguez, M. A.; Boutureira, O.; Matheu, M. I.; Díaz, Y.;
 Castillón, S.; Seeberger, P. H. J. Org. Chem. 2007, 72, 8998.





provide the corresponding 2-deoxy-2-iodopyranoses **3** which were then eliminated with  $Ph_2SO/Tf_2O$  and TTBP. Importantly, the optimization of original reaction conditions by driving the reaction under thermodynamic control allowed the selective preparation of otherwise elusive 2-iodoglycals **5** and **6** (see Supporting Information (SI) for details). Under kinetic control, 2-deoxy-2-iodo-trehaloses **4** were principally obtained.<sup>18,19</sup>

The feasibility of the Suzuki-Miyaura cross-coupling reaction was initially examined by using our recently developed Pd catalyst<sup>16</sup> (Table 1). Treatment of 2-iodogalactal 5 and phenylboronic acid 10a with 2 mol % catalyst and Na<sub>2</sub>HPO<sub>4</sub> in 1:3 CH<sub>3</sub>CN/H<sub>2</sub>O afforded 2-phenylgalactal 11a in 82% yield with complete selectivity at C-2 after 300 min at 100 °C (entry 1). Attempts to decrease the catalyst loading proved ineffective (entry 2). Changing the solvent ratio from 1:3 to 1:1 CH<sub>3</sub>CN/H<sub>2</sub>O to increase the solubility of 5 improved the yield of 11a to 90% after only 30 min at 100 °C (entry 3). Next, the effect of reaction temperature was evaluated (entries 4-6), 125 °C being optimal. The best yield for 11a (95%) was finally obtained with 2 mol % catalyst in 1:1 CH<sub>3</sub>CN/H<sub>2</sub>O at 125 °C for only 5 min (entry 6). Globally, the use of this cheap and environmentally friendly catalyst provides several advantages; carrying out the reaction under aqueous conditions is key since the use of *nonpolar* solvents accelerates

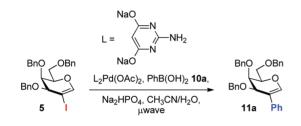
<sup>(7)</sup> Bai, Y.; Zeng, J.; Cai, S.; Liu, X.-W. Org. Lett. 2011, 13, 4394.
(8) Gong, H.; Gagné, M. R. J. Am. Chem. Soc. 2008, 130, 12177.

<sup>(9) (</sup>a) Koester, D. C.; Holkenbrink, A.; Werz, D. B. Synthesis 2010, 3217. (b) Yin, J.; Linker, T. Org. Biomol. Chem. 2009, 7, 4829. (c) Sridhar, P. R.; Kumar, P. V.; Seshadri, K.; Satyavathi, R. Chem.—Eur. J. 2009, 15, 7526. (d) Elamparuthi, E.; Kim, B. G.; Yin, J.; Maurer, M.; Linker, T. Tetrahedron 2008, 64, 11925. (e) Bouisset, T.; Gosselin, G.; Griffe, L.; Meillon, J.-C.; Storer, R. Tetrahedron 2008, 64, 6657. (f) Xavier, N. M.; Rauter, A. P. Carbohydr. Res. 2008, 343, 1523.

<sup>(19)</sup> Backus, K. M.; Boshoff, H. I.; Barry, C. S.; Boutureira, O.; Patel, M. K.; D'Hooge, F.; Lee, S. S.; Via, L. E.; Tahlan, K.; Barry, C. E.; Davis, B. G. *Nat. Chem. Biol.* **2011**, *7*, 228.

competing elimination reactions<sup>20</sup> and also avoids the use of degassed solvents combined with expensive, easily oxidized phosphines that are particularly detrimental for the success of this reaction. For example, we observed 40% hydrodehalogenation of 2-iodogalactal **5** when reacted with PBu<sub>3</sub> (see SI for details).

**Table 1.** Optimization of Reaction Conditions for the Suzuki–Miyaura Cross-Coupling of 2-Iodogalactal 5 with Phenylboro-nic Acid  $10a^a$ 



entry	[Pd] (mol %)	CH <sub>3</sub> CN/H <sub>2</sub> O (v/v)	temp (°C)	t (min)	yield <sup>b</sup> (%)
1	2	1:3	100	300	82
2	0.1	1:3	100	30	$\mathbf{NR}^{c}$
3	2	1:1	100	30	90
4	2	1:1	40	720	$\mathrm{NR}^c$
5	5	1:1	80	190	84
$6^d$	2	1:1	125	5	95

<sup>*a*</sup> Reactions were performed in a sealed vessel under single-mode microwave irradiation (65 W) with 2-I-galactal **5** (1 equiv), PhB(OH)<sub>2</sub> **10a** (1.5 equiv), L<sub>2</sub>Pd(OAc)<sub>2</sub> (up to 5 mol %), and Na<sub>2</sub>HPO<sub>4</sub> (5 equiv) in solvent (0.02 M) unless otherwise indicated. <sup>*b*</sup> Isolated yield. <sup>*c*</sup> NR = no reaction (>98% starting material was recovered). <sup>*d*</sup> Microwave power (300 W).

Encouraged by these results, a variety of arylboronic acids 10b-h containing representative groups with potential in different imaging modalities<sup>21</sup> (e.g., PET, MRI, and fluorescence) were examined to expand the scope of the Suzuki-Miyaura cross-coupling of 2-iodogalactal 5 (Table 2). Phenylboronic acids with electron-withdrawing groups (entries 1, 3, and 7) or electron-donating groups (entry 2) afforded excellent results. Similarly, the use of sterically hindered boronic acids (entries 4 and 6), or heterocyclic derivatives (entry 5), also afforded excellent results although longer reaction times were required. Next, 2-iodoglycals 6-8 were reacted with phenylboronic acid 10aunder the optimized reaction conditions (Table 1, entry 6) and 2-phenylglycals 12-14 were efficiently obtained in excellent yields (up to 95%) confirming that different configurations are compatible with this procedure (Table 3).

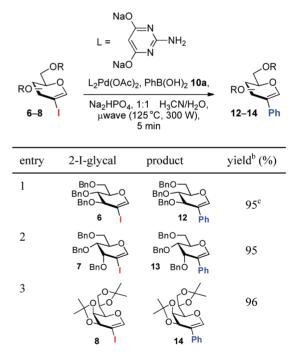
Having demonstrated the success of the Suzuki– Miyaura cross-coupling reaction with 2-iodoglycals, the potential of the resulting 2-arylglycals as intermediates for the preparation of 2-*C*-arylglycoconjugates was



	boronic			t	yield <sup>b</sup>
entry	acid	Ar	product	(min)	(%)
1	10b	4-CN	11b	5	95
2	10c	4-OMe	11c	5	95
3	10d	4-F	11d	5	$90^c$
4	10e	2-Me	11e	40	90
5	10f	3-Py	11f	40	89
6	10g	1-Naph	11g	5	94
7	10h	$3,5-(CF_3)_2$	11h	5	95

<sup>*a*</sup> Conditions: a mixture of 2-I-galactal **5** (1 equiv),  $ArB(OH)_2$  **10b**-h (1.5 equiv),  $L_2Pd(OAc)_2$  (2 mol %), and  $Na_2HPO_4$  (5 equiv) in 1:1 CH<sub>3</sub>CN/H<sub>2</sub>O (0.02 M) was microwave irradiated (125 °C, 300 W) unless otherwise indicated. <sup>*b*</sup> Isolated yield. <sup>*c*</sup> Traces of 3,4,6-tri-*O*-benzyl-D-galactal were also detected (see Supporting Information for a mechanistic investigation).

 
 Table 3. Scope of Suzuki–Miyaura Cross-Coupling of 2-Iodoglycals 6–8 with Phenylboronic Acid<sup>a</sup>



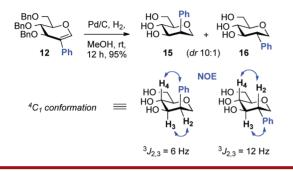
<sup>*a*</sup> Conditions: a mixture of 2-I-glycal **6–8** (1 equiv), PhB(OH)<sub>2</sub> **10a** (1.5 equiv),  $L_2Pd(OAc)_2$  (2 mol %), and  $Na_2HPO_4$  (5 equiv) in 1:1 CH<sub>3</sub>CN/H<sub>2</sub>O (0.02 M) was microwave irradiated (125 °C, 300 W) for 5 min unless otherwise indicated. <sup>*b*</sup> Isolated yield. <sup>*c*</sup> Traces of 3,4,6-tri-*O*-benzyl-D-glucal were also detected (see Supporting Information for full details).

<sup>(20)</sup> Gong, H.; Sinisi, R.; Gagné, M. R. J. Am. Chem. Soc. 2007, 129, 1908.

<sup>(21)</sup> Spicer, C. D.; Triemer, T.; Davis, B. G. J. Am. Chem. Soc. 2012, 134, 800.

investigated. Thus, 2-phenylglucal **12** was efficiently hydrogenated with Pd/C in methanol to afford 1,5-anhydro-2-C-aryl-2-deoxy alditols **15** and **16** in 95% yield and *dr* 10:1 as indicated by the analysis of diagnostic coupling constants and key NOE signals in **15** and **16** both present in their  ${}^{4}C_{1}$  conformation (Scheme 2).

Scheme 2. Synthesis and Conformational Analysis of 1,5-Anhydro-2-*C*-aryl-2-deoxy Alditols 15 and 16

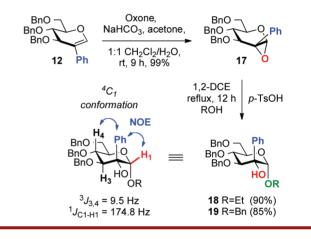


The preparation of challenging quaternary 2-C-arvl moieties was next studied using our two-step approach, which involves the epoxidation of starting 2-arylglycals followed by ring opening of resulting 2-C-aryl branched 1,2-anhydropyranosides.<sup>22</sup> Thus, treatment of 2-phenylglucal 12 with Oxone and acetone afforded epoxide 17 in quantitative yield<sup>23,24</sup> (Scheme 3). Next, 2-C-phenyloxirane 17 was subjected to an acid-promoted glycosylation with EtOH or BnOH. Under such conditions, 2-C-phenylglycosides 18 and 19 were obtained in good yields (85-90%) with exclusive  $\alpha$ -selectivity (Scheme 3). The stereochemistry of compounds 18 and 19 was initially deduced by analysis of diagnostic  ${}^{3}J_{3,4} = 9.5$  Hz coupling constants that account for a <sup>4</sup>C<sub>1</sub> conformation. Moreover, the anomeric  ${}^{1}J_{C1-H1} = 174.8$  Hz coupling constant is indicative of an  $\alpha$ -configuration.<sup>25</sup> Finally, selective NOE irradiation of the aromatic Ph protons at C-2 caused an enhancement of signals corresponding to H-1 and H-4, which confirmed the axial disposition of the Ph group at C-2 in both 18 and 19.

In conclusion, we have developed a general catalytic strategy for the efficient synthesis of 2-arylglycals by phosphine-free Suzuki–Miyaura cross-coupling of 2-iodo-glycals in aqueous media using an inexpensive Pd catalyst.

To the best of our knowledge this transformation represents the first transition-metal-catalyzed 2-C-arylation of 2-haloglycals. The simplicity and relative mildness of this method allow the regioselective preparation of various 2-arylglycals with different configurations in excellent yields with no Ferrier or 2,3-unsaturated byproduct detected. Notably, the 2-iodoglycal substrates proved unstable in the presence of phosphines, necessitating systems that avoid their use. The elaboration of the 2-C-arvlglvcal moiety gives access to both 1,5-anhydro-2-C-aryl-2-deoxy alditols and challenging quaternary 2-C-aryl-a-glycosides which will broaden the plethora of 2-C-aryl branched glycosides at positions different than C-1. Further application of this methodology to the synthesis of more complex 2-C-aryl branched glycosides is currently under investigation.

Scheme 3. Synthesis and Conformational Analysis of Branched 2-C-Phenylglycosides 18 and 19



Acknowledgment. We thank the European Commission (Marie Curie Intra European Fellowship, O.B.), DGI (CTQ2008-01569-BQU), and Ministerio de Ciencia y Tecnología, Spain (CSD2006-0003, Consolider Ingenio 2010) for generous financial support. We also thank the Ministerio de Ciencia e Innovación, Spain (Juan de la Cierva Fellowship to O.B. and predoctoral fellowship to I.C.). B.G.D. is a recipient of a Royal Society Wolfson Merit Award and is supported by an EPSRC LSI Platform grant.

**Supporting Information Available.** Experimental procedures, additional experiments, characterization data, and copies of <sup>1</sup>H, <sup>13</sup>C and <sup>19</sup>F NMR spectra for all new compounds. This material is available free of charge via the Internet at http://pubs.acs.org.

<sup>(22)</sup> Danishefsky, S. J.; Bilodeau, M. T. Angew. Chem., Int. Ed. Engl. 1996, 35, 1380.

<sup>(23)</sup> Initial attempts using Gin's epoxidation conditions were unsuccessful, see: (a) Honda, E.; Gin, D. Y. J. Am. Chem. Soc. **2002**, *124*, 7343 and references therein. (b) Kim, J.-Y.; Di Bussolo, V.; Gin, D. Y. Org. Lett. **2001**, *3*, 303.

<sup>(24)</sup> Cheshev, P.; Marra, A.; Dondoni, A. Carbohydr. Res. 2006, 341, 2714.

<sup>(25)</sup> Tvaroska, I.; Taravel, F. R. Adv. Carbohydr. Chem. Biochem. 1995, 51, 15.

The authors declare no competing financial interest.